
Yale NewHaven **Health**

Pediatric Specialty Center: York St. Campus Social Story

Resource Developed by the Child Life Program Yale New Haven Children's Hospital

I will be coming to Yale New Haven Children's Hospital. I will come to the Smilow entrance.




I will get out of the car at the valet.






This is what I will see when I come into the doors of the hospital.



I will check in at the front desk.



I will walk to the elevator.



I will take the elevator to the 2nd floor.







I will go to the Pediatric Specialty Center to check in.





I will check in at the desk.



I will get a bracelet with my name and birthday on it.






I will wait in the waiting room.



I can play with the train table.



I will go through these doors when my name is called.



I will go to the "weigh in" area for vitals.



I will sit still in the chair.



I will feel a wrap squeeze my arm tight for a short time.





I will feel a thermometer touch my forehead.



I will feel a small, plastic light squeeze my finger.



I will stand on the scale to see how much I weigh.



I will stand still to see how tall I am.





I will go to an exam room to see my doctor.






I am all done and I did a great job!



I feel ...

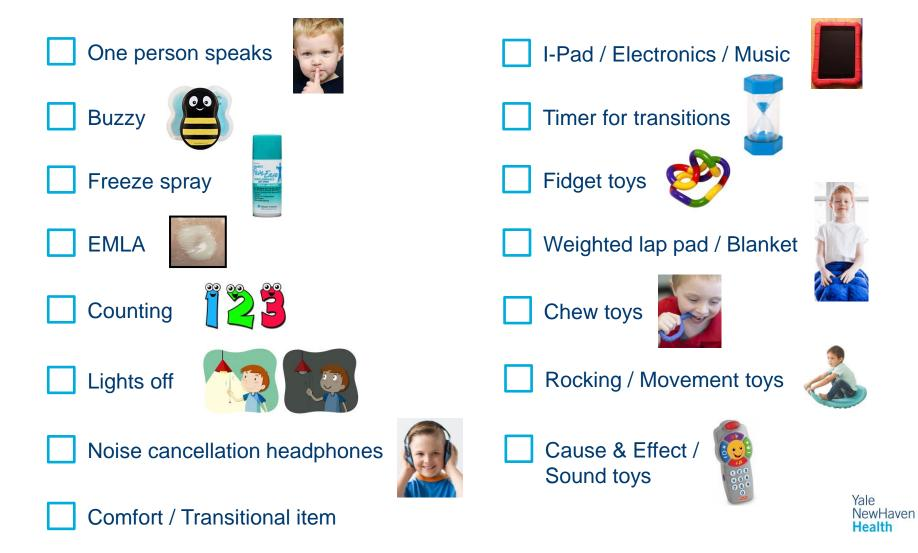


... about my visit to the Pediatric Specialty Center.

I can ask questions about my visit to the child life specialist or anther staff member.



These things may help me cope better at the Pediatric Specialty Center.



For Parents: Directions to Smilow Cancer Hospital for your visit to Yale New Haven Children's Hospital

Address:

35 Park St. New Haven, CT 06510

Upon your arrival:

- Pull into the valet circle.
- You will be greeted by the valet who will issue you a valet ticket and assist you to the hospital.
- Your car will be parked in a secure lot.
- When you are ready to leave, you can return to the valet location, the valet will accept your ticket and calculate any applicable parking charges.
- Once inside the hospital, please check in at the Smilow Cancer Hospital front desk where you will be directed to your appointment.
- If you have questions or concerns regarding the check in process, please contact 203-688-2334 for assistance.